

							crogen
N9.	13	<i>9</i>	M_{10} , °C	Yield, A.	Formula	Calcol	Found
1	$N(CH_2C_6H_5)_2$	1	270-272	• • •	$\mathrm{C}_{23}\mathrm{H}_{20}\mathrm{N}_{2}\mathrm{O}_{3}\cdot\mathrm{HCI}$	6.85	15.71
2	$N(C_2H_5)_2$	2	245 - 246	14	$C_{14}H_{18}N_2O_3\cdot HCl$	9.38	9.48
3	$N(CH_2CH_2CH_3)_2$	2	235 - 236	3	$\mathrm{C}_{18}\mathrm{H}_{22}\mathrm{N}_{2}\mathrm{O}_{3}\cdot\mathrm{HCl}$	8.57	8.44
4	CH _s N-	2	235-237.5	18	$\mathrm{C}_{17}\mathrm{H}_{22}\mathrm{N}_{2}\mathrm{O}_{3}\cdot\mathrm{HCl}$	8.27	7.97
ā	$N[CH_{9}CH(CH_{3})_{2}]_{2}$	2	146 - 200	26	$\mathrm{C}_{13}\mathrm{H}_{26}\mathrm{N}_{2}\mathrm{O}_{3}\cdot\mathrm{HCl}$	7.89	8,04
6		2	241 - 241.5	4	$C_{19}H_{48}N_2O_4\cdot HCl$	7.81	$\overline{\iota}$, $\overline{\iota}$ +
7	$N(CH_2C_6H_5)_2$	2	190-195	37	$\mathrm{C}_{24}\mathrm{H}_{22}\mathrm{N}_{2}\mathrm{O}_{3}\cdot\mathrm{HCl}$	6.62	6.85

action of N-(β -bromoethoxy)phthalimide with for the most part acyclic secondary anines. Since N-hydroxyphthalimide is a weak acid (p $K_a = 7$),³ its aninomethylation was attempted in order to obtain compounds containing a phthalimidooxy group separated from an anino group by a single carbon atom. Treatment of N-hydroxyphthalimide with formaldehyde and dibenzylamine resulted in the desired product. With other anines, however, aninomethylated products could not be realized. Attempts to isolate the products by distillation at reduced pressure resulted in decomposition and all efforts to isolate aninomethylation products as their hydrochloride or picrate derivatives were unsuccessful.

N-(ω -Aminoalkoxy)phthalimides bear structural resemblances to isofebrifugine and febrifugine and for this reason several of the compounds described here and in the previous paper² were screened for antimalarial activity against *Plasmodium berghei*. None of the compounds showed interesting activity.⁴

Experimental Section^a

N-(**Dibenzylaminomethoxy**)**phthalimide**.—N-Hydroxyphthalimide (3.32 g, 0.0204 mole) was suspended in 35 ml of boiling 95% ethanol followed by 2 ml of 37% formaldehyde.—Next, dibenzylamine (4.53 g, 0.023 mole) was added to the refluxing mixture. The reaction mixture changed to a deep red color upon addition of the amine and the color faded to light orange after refluxing for 0.5 hr.—The reaction mixture was placed in the refrigerator overnight, wherenpon colorless needles were deposited. After filtration and recrystallization from absolute ethanol there was obtained 2.06 g (27.2%) of product, mp 146–148°.

Anal. Caled for $C_{23}H_{20}N_2O_3$: C, 74.18: H, 5.41; N, 7.52. Found: C, 74.16; H, 5.51; N, 7.43.

A hydrochloride derivative was prepared by dissolving the base in absolute methanol and acidifying with methanolic HCl. Recrystallization from absolute ethanol-ethyl acetate afforded the pure salt, mp $270-272^{\circ}$.

Anal. Caled for $C_{23}H_{20}N_3O_3$ -HCl: N, 6.85. Found: N, 6.71. N-(β -Aminoethoxy)phthalimide Hydrochlorides.—A typical reaction is described: that for the preparation of N-(β -diethylaminoethoxy)phthalimide hydrochloride. For specific data see Table I. A mixture of N-(β -bronnoethoxy)phthalimide (6.75 g, 0.025 mole), diethylamine (3.84 g, 0.0525 mole), and 50 ml of dry benzene was heated in a 100-ml bomb at 125° for 4 hr. After cooling, the reaction mixture was filtered and the precipitate of diethylamine hydrobronide (3.33 g, 86.5 $\frac{c}{c}$) was washed with a small amount of benzene. The filtrate was evaporated in vacuo and the residue was dissolved in 25 ml of absolute erbanol and acidified with methanolic IICl. All solvents were removed in *vacuo* and the remaining solid was recrystallized from absolute ethanol and gave 1.0 g (14^{c}_{c}) of product, mp 245-246°.

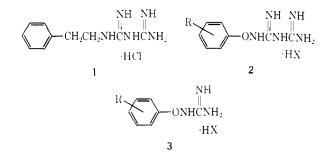
The Synthesis of Aryloxybiguanide and Aryloxyguanidine Salts

WILLIAM J. FANSHAWE AND VICTOR J. BAD ER

Organic Chemical Research Section, Lederle Laboratories, A Division of American Cyanamid Company, Prart River, New York - 10965

Received January 12, 1967

Phenethylbiguanide hydrochloride (1) is a clinically effective drug for the control of selected cases of diabetes.¹ The availability of aryloxyamine hydro-



chlorides by a recently developed procedure² has prompted us to synthesize for hypoglycemic testing several examples of the novel aryloxybiguanide salts. Also described are the syntheses of two aryloxyguanidine salts. Under mild conditions, the appropriate aryloxyanine hydrochloride³ was allowed to react with cyanoguanidine to provide the aryloxybiguanide salts (**2a**, R = H, X = Cl; **b**, R = p-CH₃, X = NO₃; **c**, R = m-Cl, X = NO₃) and with cyananide to provide the aryloxyguanidine salts (**3a**, R = H, X = Cl; **b**, R = m-Cl, X = NO₃).

These compounds were administered as solutions in aqueous 0.5% sodium carboxymethylcellulose orally at 250 mg/kg to normal chicks. Blood glucose levels,

⁽³⁾ D. E. Ames and T. F. Grey, J. Chem. Soc., 3518 (1955).

⁽⁴⁾ Test results supplied by the Walter Reed Army Institute of Research. Washington, D. C.

⁽⁵⁾ Melting points were determined using a Fisher-Johns melting point apparatus and are uncorrected. Elemental analyses were performed by Dr. Kuri Eder, Geneva, Switzerland.

⁽¹⁾ J. Pomeranze, H. Fuiji, and G. T. Muratoff, Proc. Soc. Expl. Biol. Med., 95, 193 (1957).

 ⁽²⁾ C. L. Bungardner and R. L. Lidly, *Chem. Ind.* (London), 559 (1962);
J. S. Nicholson and D. A. Peak, *ibid.*, 1244 (1962).

⁽³⁾ V. J. Bauer and H. P. Dalalian, J. Mod. Chem., 8, 886 (1965).

Notes

T_{ABLE} I									
ARYLOXYBIGUANIDE	AND	ARYLOXYGUANIDINE SALTS							

		1 7 1 7 1	LOWIDIGOUNI			A REAL NO.							
		Yield,	Recrystn		Caled, %					Found, '%			
Compound	Mp. °C	%	solvent	Formula	\mathbf{C}	н	Cl	N	\mathbf{C}	\mathbf{H}	Cl	N	
Phenoxybiguanide hydro- chloride (2a)	158 - 159	12	2-Propanol	$\mathrm{C_8H_{12}ClN_5O}$	41.83	5.23	15.47	30.50	41.91	5.15	15.48	30.78	
<i>p</i> -Tolyloxybiguanide nitrate (2b)	150 - 151	14	Methanol	$\mathrm{C}_9\mathrm{H}_{\mathrm{t}4}\mathrm{N}_6\mathrm{O}_4$	40.00	5.22		31.10	39.94	5.39		30.95	
<i>m</i> -Chlorophenoxy- biguanide nitrate (2c)	192-193	22	Ethanol	$\mathrm{C_8H_{11}ClN_6O_4}$	33.05	3.79	12.22	28.92	32.65	4.08	12.49	29.22	
Phenoxyguanidine hydrochloride (3a)	156-158	96	2-Propanol, ether	$C_7H_{10}ClN_3O$	44.80	5.33	18.93	22.40	4j.01	5.4 5	18.90	22.50	
<i>m</i> -Chlorophenoxyguani- dine nitrate (3b)	149-150	24	2-Propanol, ether	C;H ₉ ClN ₄ O	33.80	3.62	14.29	22.54	33.63	3.94	13.81	22.43	

estimated as "reducing sugar" content by the method of Hoffman as modified for the Technicon Auto-Analyzer,⁴ were not depressed significantly below controls when determined at 2 hr after dosing. For comparison, phenethylbiguanide hydrochloride effected a 50%lowering of blood sugar levels when administered at a dose of 50 mg/kg.^5

Experimental Section⁶

Aryloxybiguanide Salts.—A solution of 0.02 mole of an aryloxyamine hydrochloride,^{2,3} 0.02 mole of cyanoguanidine, and 40 ml of methanol was allowed to stand at room temperature for 4 days, and then concentrated under reduced pressure to an oily solid. For 2a, the solid was recrystallized. For 2b and 2c, the crude solid was added to saturated aqueous sodium nitrate. The solid which then precipitated was recrystallized. Details are listed in Table I.

Aryloxyguanidine Salts.—A solution of 0.05 mole of an aryloxyamine hydrochloride^{2,3} and 10 ml of 50% aqueous cyanamide⁷ was allowed to stand overnight at room temperature. The solvent was distilled under reduced pressure, and the brown liquid residue was dissolved in warm 2-propanol. Addition of ether to the solution effected the separation of a solid (for **3a**) or a liquid (for **3b**). Addition of the liquid to saturated aqueous sodium nitrate gave a solid. Recrystallization gave the products; details are included in Table I.

(4) W. S. Hoffman, J. Biol. Chem., 120, 51 (1937).

(5) The animal testing was carried out by Drs. S. Riggi and D. Blickens of the Experimental Therapeutics Research Section of these laboratories.

(6) Melting points were determined in a Hershberg apparatus and are uncorrected. Microanalyses were performed by Mr. L. M. Brancone and staff.

(7) Aero[®] Cyanamide-50, American Cyanamid Co.

Reactions of Phenacyl Sulfides with Ammonia, Amines, and Hydrazines

CARL R. JOHNSON¹ AND ISHAI SATATY

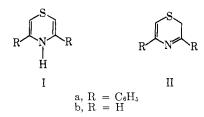
Department of Chemistry, Wayne State University, Detroit, Michigan 48202

Received August 15, 1966 Revised Manuscript Received December 5, 1966

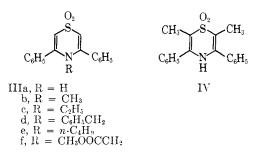
Our interest in 1,4-thiazines is derived from the parental relationship of these monocycles to the wellknown and psychopharmacologically active phenothiazines and from the fundamental chemical nature of these little studied materials. Out attention was turned to 1,5-diketo sulfides with the thought that they would be easily accessible starting materials for convenient routes into the 1.4-thiazine system.

(1) Alfred P. Sloan Research Fellow.

Few attempts to accomplish condensation between 1,5-diketo sulfides and ammonia or amino compounds have been recorded and results, whether successful or unsuccessful, often appear ambiguous. In this paper we wish to report some structural clarifications and extensions of previous studies employing phenacyl sulfide and phenacyl sulfone as starting materials in the synthesis of 1,4-thiazines and related compounds.



Fujii² reported the synthesis of 3,5-diphenyl-1,4thiazine by the condensation of phenacyl sulfide with ammonia; structure Ia was suggested for the product. We have repeated this preparation and found compelling evidence for the alternate structure IIa. The infrared spectrum is devoid of N-H absorption and the nmr spectrum shows, in addition to ten aromatic protons, a one-proton singlet at δ 6.28 (vinyl) and a twoproton singlet at δ 3.27. Such a structure has been previously proposed for the parent 1,4-thiazine (IIb).³ This proposal, which was based on the failure of the compound to give a sulfonamide, has yet to be confirmed.



Baliah and Rangarajan⁴ reported the formation of 3,5-diphenyl-4H-1,4-thiazine 1,1-dioxide (IIIa) by the condensation of phenacyl sulfone with ammonia in glacial acetic acid. The structure assignment was based on the observation that this compound underwent what was believed to be N-methylation by methyl

- (3) C. Barkenbus and P. S. Landis, J. Am. Chem. Soc., 70, 684 (1948).
- (4) V. Baliah and T. Rangarajan, J. Org. Chem., 26, 970 (1961).

⁽²⁾ K. Fajii, J. Pharm. Soc. Japan, 77, 359 (1957); Chem Ahstr., 51, 12103 (1957).